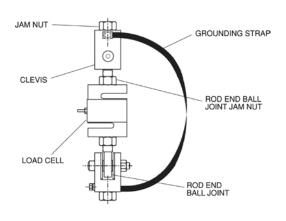
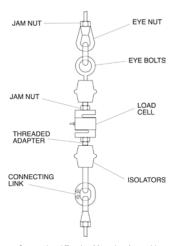
## **Mounting Assembly Component Identification**







Conventional Tension Mounting Assembly

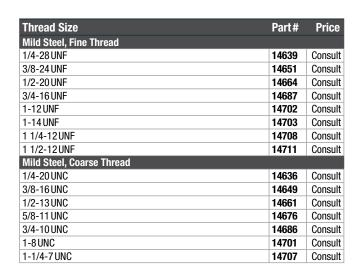
Our popular Isolated Tension Cell Mounting (ITCM) assembly and other conventional suspended weighing system assemblies employ a variety of serviceable hardware components. Rice Lake Weighing Systems offers a comprehensive selection of these items for all of your suspended vessel service needs. These drawings are designed to enable you to quickly identify and differentiate components from both of these common designs. All corresponding replacement hardware is located on the following pages.

## **Jam Nuts**

## **Standard Features**

- Mild steel/stainless steel
- · Coarse or fine thread
- Zinc-plated mild steel or stainless steel

Important: Read "Load Cell Mounting Hardware Safety Guidelines" at the beginning of this section.





Thread Size	Part#	Price
Stainless Steel, Fine Thread		
1/4-28 UNF	14640	Consult
1/2-20 UNF	14665	Consult
3/4-16 UNF	14688	Consult
Stainless Steel, Coarse Thread		
3/8-16 UNC	14653	Consult
1/2-13 UNC	14662	Consult
5/8-11 UNC	14680	Consult
3/4-10 UNC	14690	Consult